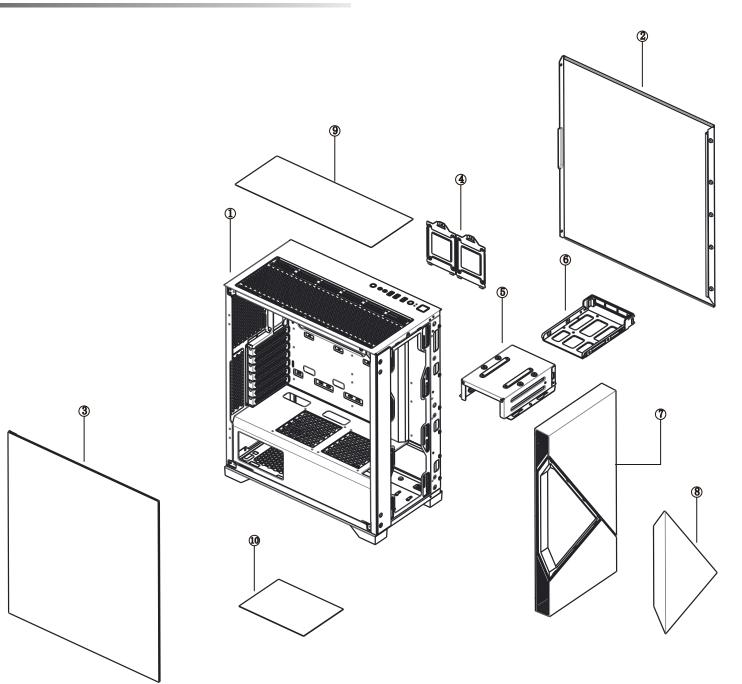




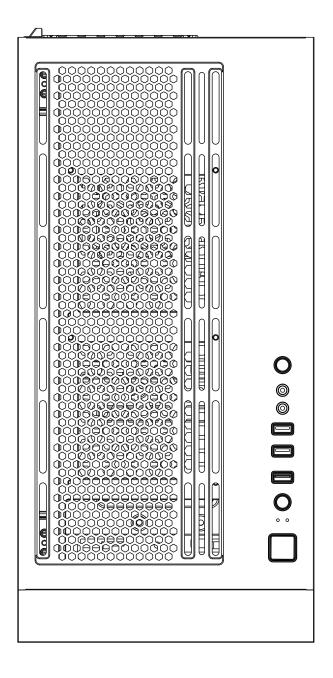
www.erzzeiek.com

- 1. Specifications
- 2. Chassis Parts
- 3. Control Panel Functions
- 4. 3.5"/2.5" HDD/SSD Installation
- 5. Remove The Front Panel Instructions
- 6. Cooling System Installation
- 7. ARGB Control Board
- 8. ARGB Control Modes Switching

Model	
Model Name:	ECLIPSE 440
Model Number:	CSAZ-440
Specifications	
Туре:	ATX Mid Tower
Color:	Black/Black(interior)
Side Panel Window:	Left side panel: tempered glass with rubber mounts
Max CPU Cooler Height:	UP to 165mm
Max Video Card Length:	Up to 360mm long video card
Power Supply:	Not included
Motherboard Compatibility:	<270mm E-ATX ATX Micro ATX ITX
Expansion	
External 5.25" Drive Bays:	0
Internal 2.5" Drive Bays:	Up to 4
Internal 3.5" Drive Bays:	Up to 2
Expansion Slots:	7
Top Ports:	Power button, reset button,Led button, HD Audio, USB 3.0 x 1, USB2.0x2
Physical Specifications	
Case Dimension (HxWxD)	470x215x450/18.5x8.5x17.7 inches
Weight:	6.3kg /13.9lbs
Features	
Tempered Glass Sides Window:	High-quality tempered glass side window allows for clear visuals to inner components
	All ARGB light sync. devices connected to the ARGB control board, allowing the LED button
Addressable RGB Light Effects:	to directly contrl the ARGB lighting.
	3x120mm or 3x140mm Fan ports in the front
	(1x120mm ARGB Fan included)
Available Fan Ports:	3x120mm or 2x140mm Fan ports on the top
Available Fan Ports:	2x120mm Fan ports on the top of PSU shroud
	1x120mm Fan port in the rear
Water Cooling:	Supports radiators up to 280/360mm in the Front
water Cooling.	Supports radiators up to 240mm in the Top
Dust Filters:	Removable (magnetic) mesh net on the top, Steel dust filter on bottom of chassis.
Power Supply Support:	Bottom mounted ATX Power Supply
Accessories:	ARGB Controller Board



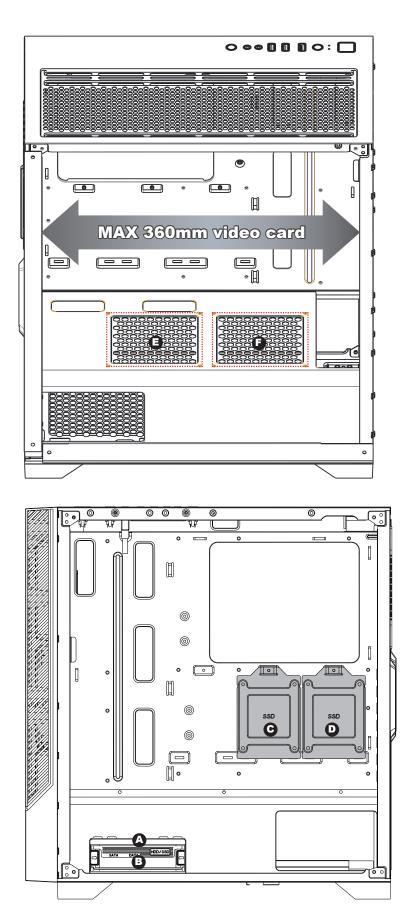
1	Chassis
2	Metal side panel
3	Sliding tempered glass panel
4	2.5" SSD tray x 2
5	Hard disk cage
6	3.5" HDD/ 2.5" SSD brackets
7	Front panel
8	Light guide panel
9	Removable magnetic mesh
10	Steel dust filter



U	POWER	
\bigcirc	RESET	
LED	LED	
O	Audio	

	USB 3.0 (Blue)
	USB 2.0 (Black)
0	Mic

3.5 "/ 2.5" HDD/SSD Installation



•Supports up to 360mm long video cards.

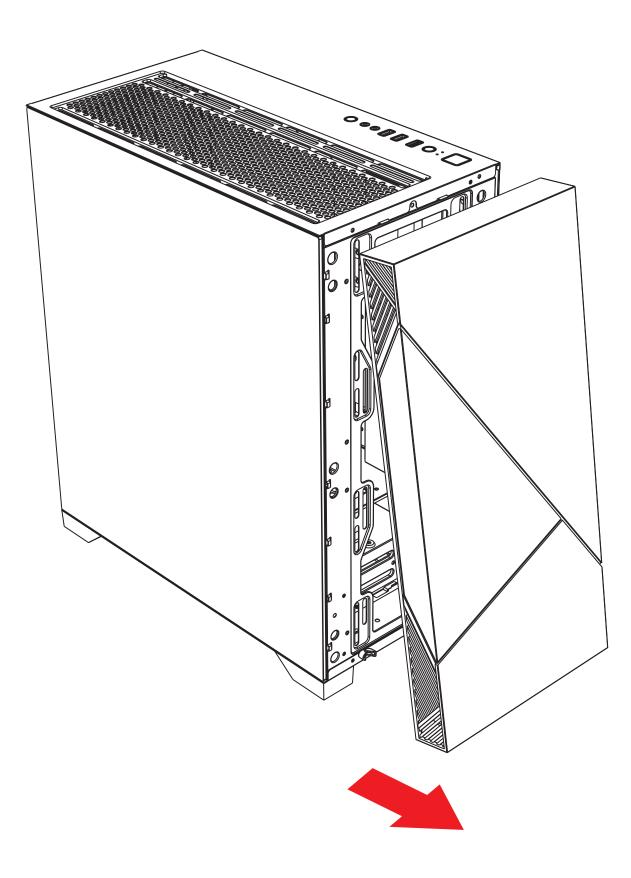
-Supports up to 120mm fan x2 (🕒 🕒)



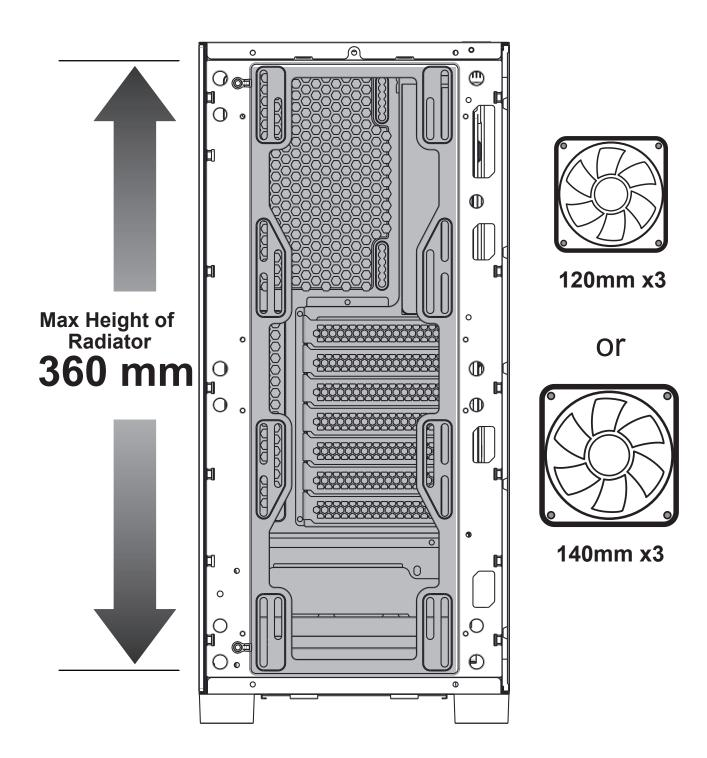
or



- Multifunctional hard disk cage support
 3.5" HDD or 2.5" SSD x 1(()
- Multifunctional hard disk bracket support 3.5" HDD or 2.5" SSD x 1 (^(D))
- •2.5" SSD metal tray support 2.5" SSD x 2
 (⊙)

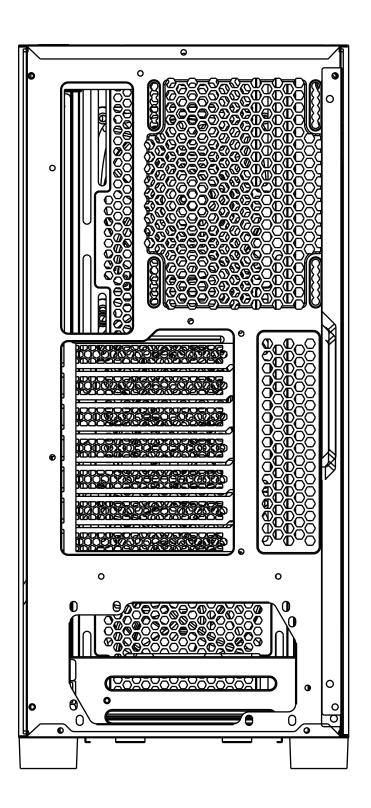


Front



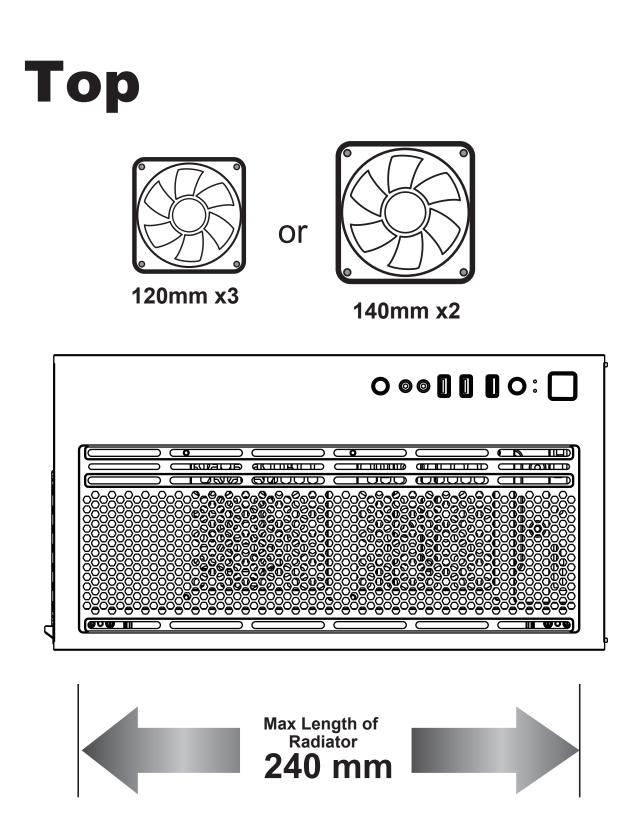
Cooling System Installation

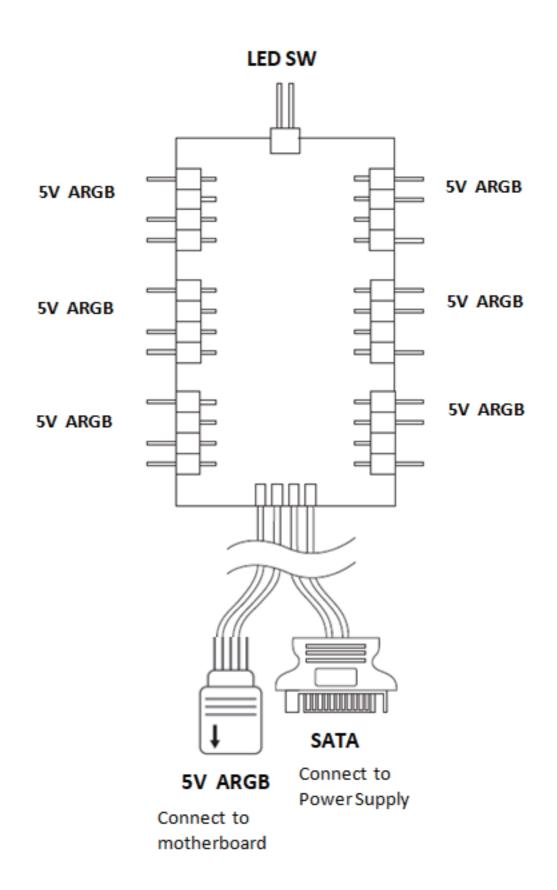


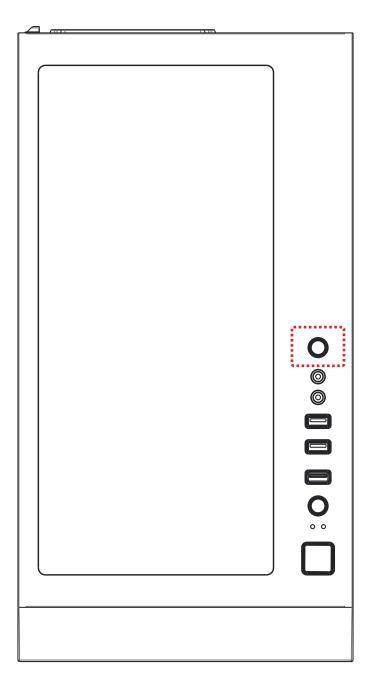




120mm x1







- % Press the LED button to cycle through different RGB lighting modes, controlled by the LED button though the ARGB control board.
- * Hold the LED button for 3 seconds to switch the RGB control function between motherboard RGB software and LED button.

